NEWSLETTER



Volume 4 Part I February 1985 Biology Curators' Group



CONTENTS

Editorial		1
Meetings;	BCG. AGM.	2
	Biological Recording Forum	4
	BSBI Conference	8
The Growth	and Significance of the Nineteenth Century Shell Collections in the City of Bristol Museum and Art Gallery (C.J.T.Copp)	10
Local Biolo	ogical Recording and the Micro User	26
A possible	problem with the preservation of insects in alcohol. (E.G.Hancock)	29
Wildlife &	Countryside Act 1981 - Egg Collections	30
Insect and	Spider Collections of the World	32
Book News 8	Reviews	34

BIOLOGY CURATORS GROUP

AEUSLETTER uol.4 no.1 1985

Editor: Steve Garland

Assistant Editor: Derek Whiteley

Production Editor: Geoff Hancock

published by BCG

ISSN 0144 588 X

EDITORIAL

Frather short Newsletter. The reports from the September seminar are due out shortly, but are, unfortunately, too late to mail with this issue. They will definitely be out before the April forum, (barring major disasters).

REMEMBER THAT YOUR SUBSCRIPTIONS ARE NOW DUE. SEE THE ENCLOSED FORM.

Please keep up the excellent quality of copy which we have received during the past year.

Finally, I hope that enough people will attend our A.G.M. this year to ensure that it is quorate.

Steve Garland & Derek Whiteley

ANNUAL GENERAL MEETING AT ZOOLOGY DEPARTMENT

UNIVERSITY COLLEGE LONDON, GOWER STREET WC1

Friday 19th April 1985

Programme 10.00 Coffee - Seminar Room 2nd floor 11.00 "History of the Museum." Rosina Down - Lankester Theatre, ground floor 11.15 A.G.M. 12.15 Tour of the Museum and Collections 12.45 Lunch 2.00 "General problems in preservation", Reg Harris et al - Lankester Theatre 4.00 Tea - Seminar Room Lunch A list of the numerous venues in the area will be provided at the meeting.

A map of how to get to UCL is enclosed with the Newsletter. There is no car parking available for visitors, except for disabled members. Meter parking in the area is difficult and expensive. All day parking is available in some car parks not far distant from the College. For further information contact Mrs Rosina Down 01-387 7050 extn 416.

BIOLOGY CURATORS' GROUP

Notice of Annual General Meeting - 1985

The Annual General Meeting of the Biology Curators' Group will be held at 11.15 a.m. on Friday, 19th April at the Zoology Department of the University College London.

Agenda

- 1. Apologies
- 2. Minutes of the Annual General Meeting held on 6th April 1984 at the Booth Museum of Natural History, Brighton.
- 3. Secretary's Report (to be circulated).
- 4. Treasurer's Report (to be circulated).
- 5. Editor's Report.
- 6. Election of Officers and Committee.
- 7. Date and place of next meeting.
- 8. Any other business (any business under this heading should be notified in writing to the Honorary Secretary at least four weeks before the meeting).

Nominations are invited for Officers and members of the Committee.

Present position: (Year of election in brackets)

Chairman - Eric Greenwood (1979) retiring Secretary - Penny Wheatcroft (1983) willing to stand for re-election. Treasurer - John Mathias (1980) Editor - Steve Garland (1982) fŤ 11 11 11 ** 11 11 ** 11 Committee - Peter Davis (1984)
Ian Wallace (1984) 39 11 11 * * Adam Wright (1984) 11 11 17 11 71 Ħ Charles Copp (1983) 11 11 11 ** Rosina Down (1983) 11 ** .. Geoff Halfpenny(1983) Peter Lambley (1982) moved to Papua New Guinea.

The Committee has the power to co-opt. Present co-opted members are Geoff Stansfield, Martin Brendell, Lawrence Way.

Also on Committee are Geoff Hancock, Production Editor and John Cooper. GCG representative.

The full Committee consists of 9 posts, of which only 3 are presently filled.

Nominations; Nominations for Officers and Committee members must be supported by two members of the Group. Nominations, in writing, must reach the Secretary at least two weeks before the Annual General Meeting. (A signed statement that the nominee is prepared to stand is also useful).

Penny Wheatcroft, Hon. Secretary, c/o Public Services Dept. BM(NH), London.

BIOLOGICAL RECORDING FORUM

Chelsea College, University of London

17-18 April 1985

The Biological Records Centre (ITE, Monks Wood) and the Biology Curators' Group are collaborating to organise a forum to discuss the practical aspects of biological recording. The Forum will follow on from the seminar, Biological recording and the use of site based biological information, organised by the Biology Curators' Group at Leicester, in September 1984.

Structure of the Forum

The Forum is intended to allow those concerned with the practical aspects of biological recording to discuss methods and problems, and to exchange views. The Forum will be structured in 7 sessions, each devoted to a single theme. Each theme will be introduced briefly by the theme leader, who will then chair the open discussion. The theme leaders will also summarise the discussion, and if relevant, draw up a set of conclusions. It is hoped that all participants will take an active part in the discussions.

Pre-prints and publication

Pre-prints, introducing the 7 themes, will be circulated to all participants before the Forum. Written summarises of discussions and conclusions will be prepared by theme leaders for publication after the Forum.

Accommodation and facilities (NB BOOKING CLOSES 23 JANUARY 1985)

Residential accommodation will be single study/bedrooms in the Lightfoot Hall of Chelsea College in Manresa Road, off Kings Road, London SW3. All meals can be provided for those who book. The discussion sessions will also be held at Chelsea College. A licenced bar will be available at lunchtimes and in the evenings. NB Car parking is not available at the College, although there is on street parking on metres.

Discount travel

British Rail offers discounts of up to 30% on fares for conference delegates. If you intend to travel by train please indicate this on the booking form. Details of how to obtain this discount will then be sent to you.

Participants

It is hoped that participants will be drawn from the following organisations and groups

- Local records centres
- Biology Curators' Group
- County naturalists' trusts
- Royal Society for Nature Conservation
- Nature Conservancy Council
- Institute of Terrestrial Ecology
- National Trust Biological Survey
- Museum Documentation Association
- National biological recording scheme organisers.

If there is anyone who you think may be interested in the Forum, but may not be contacted as a result of mailing to the above, please let the organisers know as soon as possible.

Organisers

Paul Harding (BRC)
Institute of Terrestrial Ecology
Monks Wood Experimental Station
Abbots Ripton
HUNTINGDON
Cambs
PE17 2LS

Tel: (04873 381)

Charles Copp (BCG)
City Museum and Art Gallery
Queen's Road
BRISTOL
BS8 1RL

Tel: (0272) 299771

BIOLOGICAL RECORDING FORUM

Chelsea College, University of London

17-18 April 1985

PROGRAMME

Wednesday 17 April

10.00 am Assemble and coffee

10.30 am Introduction by Charles Copp and Paul Harding

10.45 am THEME I (Leader: Paul Harding)

What is a biological record?

The minimum standards for a record.

12.30-1.45 pm Lunch

1.45 pm THEME II (Leader: Tony Irwin)

Validation of records

The status of records, the need for voucher material

and taxonomic vetting.

3.30-4.00 pm Tea

4.00 pm THEME III (Leader: Sue Cross)

Networking

How records can be acquired.

6.00 pm . Theme III ends

6.30 pm Dinner

Thursday 18 April

9.00 am

THEME IV (Leader: Lawrence Way)

Data Storage

Form, access and security.

10.30-11.00 am Coffee

11.00 am

THEME V (Leader: Charles Copp)

Computing

A review of the present situation and a forward look.

12.30-1.45 pm Lunch

1.45 pm

THEME VI (Leader: Pam Copson)

Uses and users

The rationale of recording.

3.30-4.00 pm

Tea

4.00 pm

THEME VII (Leader: Geoff Stansfield)

The problems being faced

Possibilities for future developments in recording.

6.00 pm

Forum ends

6.30 pm

Dinner

CONFERENCE ON SAFETY IN MUSEUMS

16th-17th September 1985

Organised by ; B.M.(N.H.) & Museums Association & U.K.I.C.

To be held at Flett Lecture Theatre, Geological Museum.

Numbers limited to 200

Contact the Museums Association for details.

BOTANICAL SOCIETY OF THE BRITISH ISLES in association with the BIOLOGY CURATORS GROUP

A conference to be held in Liverpool on Seatember 12th & 13th, 1985.

The conference will be based at the Merseyside County Museums and the University of Liverpool Halls of Residence.

Topics include: LOCAL FLORAS: THE CRITICAL ELEMENT

BSBI HANDBOOKS: WORK IN PROGRESS

CURRENT RESEARCH INTO CRITICAL GROUPS

HYBRIDISATION IN CRITICAL GROUPS

THE USES OF CRITICAL RECORDS

OPERATION GROUNDWORK NORTH-WEST.

A key feature of the conference will be workshop sessions covering a selection of particularly difficult groups, and a session on the use of computers in producing local floras.

Speakers and workshop session leaders include:


J. Akeroyd, H. Ash, R. Bateman, I.R. Brown, D. Doogue, Revd. G.G. Graham, A. Gunn, J. Handley, C. Howarth, D. McClintock, J. Moore, D. Parker, F. Perring, J. Ravest, A.J. Richards,

T. Rich, J. Rodwell, P. Smith, C. Stace and S. Webster.

The large herbarium of the Museums, in which critical groups are well represented, will be used during the conference.

Further details and booking arrangements will be available shortly, and enquiries should be made to either J.R. Edmondson or E.F. Greenwood at Merseyside County Museums, William Brown St, Liverpool L3 8EN. Tel: 051-207 0001.

NATURAL HISTORY BOOKS bought and sold-catalogues issued



WHELDON & WESLEY LIMITED

LYTTON LODGE, CODICOTE. HITCHIN, HERTS, SG4 8TE ENGLAND.

Telephone Stevenage (0438) 820370

THE GROWTH AND SIGNIFICANCE OF THE NINETEENTH CENTURY SHELL COLLECTIONS IN THE CITY OF BRISTOL MUSEUM AND ART GALLERY

C. J. T. Copp

INTRODUCTION

On 12 November 1940 the Bristol Museum was badly damaged by fire during an air raid. The Greville Smythe Room, which housed the greater part of the natural history invertebrate collections, was destroyed along with many thousands of specimens. Those specimens recovered from the damage, together with reserve collections which had not been on display, were removed to the basement of the adjacent City Art Gallery where they remained, in need of attention and rehousing, until 1972. There had been a plan to build a new museum at another site in the city but when this scheme was eventually abandoned it was decided to use the available funds to improve the storage in the Art Gallery building in Queen's Road, now housing both Museum and Art Gallery.

The storage project (Elkin 1975) involved the complete refurbishment of the Art Gallery's basement area and the construction of special storage units. In the natural history and archaeology stores, the larger items were housed on <u>Dexion</u> racking, much of which was glass-fronted, while the smaller items were stored in specially constructed wooden "Smithsonian units", which are mobile boxes on castors with lift-off fronts and interchangeable drawers. In 1976, when I joined the Museum, the main phase of this storage project had been completed and the task of sorting and cataloguing the specimens had begun. The shell collections were partially housed in Smithsonian units, but for the most part were still wrapped in tissue and stored in the large cardboard boxes in which they had been fumigated.

My first task was to unwrap the collection, lay it out in Smithsonian unit drawers, and then sort the collection into taxonomic and geographical order. Some British collections have been left in their original cabinets but most will eventually be incorporated into the main taxonomic run with some specimens going into a separate reference collection of British species which is maintained to deal with straightforward identifications. After this sorting the task of cleaning, reboxing, identifying, registering and cataloguing the collection has proceeded. To date over sixteen thousand out of an estimated hundred thousand shells have now been identified and listed. This includes most of the groups popular with collectors such as volutes, cowries, murexes, cones and strombids. Many of the remaining groups await attention from taxonomic specialists.

Much of the shell collections had become jumbled through their long history, especially the catastrophe of 1940, and the only way properly to elucidate the significance of the collection was to go back to the records and trace the origin and growth of the collection. This approach has proved immensely successful and has been extended to the botanical collections (Ratcliffe 1984). It is in progress for the entomology collections (for preliminary conculsions see Copp 1985b). The envisaged result will be a well-ordered and documented series of collections whose context is regarded as important as their content.

HISTORY OF THE COLLECTIONS

The collections now in the City of Bristol Museum & Art Gallery have had a long and chequered history (Copp, in press). The natural history and geology collections in particular have direct continuity with those of the first Bristol Museum housed in the Bristol Institution for the Advancement of Science, Literature and the Arts, which opened in 1823 (Conybeare 1836, Barker 1906). From that time the development of the collections has fallen into three distinct phases. The first period lasted from 1823 until 1894 when the collections were in the possession of the Bristol Institution and its successor the Bristol Museum The second phase covers the period from and Library Association. 1894, when the collections passed into public ownership, until After terrible destruction caused during the air raid of 1940, the last period was a time when the collections reached lowest ebb followed by a slow recovery and their eventual reorganisation. It is with the first phase of the museum's life, from 1823 to 1894, that this paper is principally concerned.

The social climate in relation to the development of natural history in Britain has been well described by Allen (1978). At the beginning of the nineteenth century the study of natural history was becoming more widespread and, indeed, some form of collecting was almost a social requisite. Although some branches of natural history were slow off the mark and others such as botany were curiously becoming thought of as suitable mainly for ladies, conchology was a well established subject for collections by the beginning of the nineteenth century. The opening up of foreign trade in the eighteenth century provided an increasing source of exotic specimens, and wealthy enthusiasts would vie with each other in the accumulation of species and the acquisition of rare specimens. Such affluent support soon led to the publication of large coloured reference works which in themselves were the source of a multitude of popular books which appeared when newer and cheaper printing methods were developed in the nineteenth century.

Of natural sciences only geology enjoyed a higher reputation than conchology. Although geology was a relatively new subject its strong economic bias, as in the search for coal, appealed to the mood of the times and the geologist commanded a manly or rugged image whereas the collectors of plants or insects all too frequently suffered embarrassment at the hands of amused onlookers. Many of the early geologists were "natural philosophers" in the widest sense and studied many branches of

natural history, so it is little surprise to find that geologists were among the most active contributors to the growing Institute's collections and their names appear many times on the list of shell donations.

GEOLOGISTS AND CURATORS

The pre-eminence of geology in the early nineteenth century, and particularly the historical associations of the Bristol and Bath districts with the development of that science, naturally favoured the appointment of geologists to the curatorship of the Museum of the Bristol Institution. This was also true for Bristol's sister establishment, the Bath Literary and Scientific Institution, founded 1825 (Torrens 1975). The first curator of the Museum of the Bristol Institution was J. S. Miller (c. 1780 -1830) who worked there from 1823 until 1830, and was originally recommended to the post by Adam Sedgwick (1785-1873), Professor W. Buckland (1784-1856) and Professor Robert Jameson (1774 -1854). Miller is best remembered as a geologist, particularly for his work on crinoids, but he was also the describer of two new living species of British land snails, Oxychilus alliarius (Miller) and Zenobiella subrufescens (Miller) (Miller 1822). was also instrumental in the discovery and identification in Britain of the land snail <u>Testacella maugei</u> (Ferussac) (Taylor 1902). His published works included a list of the freshwater and land snails of the environs of Bristol (Miller 1822) and the Museum has recently acquired Miller's copy of Turton's Conchological Dictionary of the British Islands (1819), which he had extensively annotated and illustrated, thus underlining his interests in conchology.

The museum's second curator, Samuel Stutchbury (1798-1859), came equally well recommended by W. J. Broderip (1789-1859), Henry A. Palmer, William Everett, William Kirby (1759-1850), C. Stokes (1783-1853). William Yarrell (1784-1856) and Henry T. De la Beche (1796-1855) (Crane 1983). Stutchbury spent two years as a naturalist to a pearl fishing expedition in the South Seas, and after his return - several years before he was appointed to the Bristol Institution in 1831 - he appears to have worked for his He brought much natural history and ethnographical material back with him. Much of this was sold, but some found its way into the Institution's collections. Stutchbury described several new species of living and fossil molluscs. The living species included (Stutchbury's names quoted) Myochama anomiodes, Cleidothyris brevis, Cleidothyris chamoides, Anatina (Myodora) pandoriformis, Anatina brevis, Anatina crassa, Anatina ovalis, and Anatina elongata. He described one new genus, Cypraecassis, from Cypraecassis rufa, the Bull's-mouth Helmet shell sent to him by a Dr. Cutting of 'Barbadoes'. From this source he also obtained a unique specimen of the bivalve Pholadomya candida with the soft parts preserved (Morton 1980). Among Stutchbury's other exciting discoveries was the first living specimen of the bivalve Trigonia which like Pholadomya had been thought to be long extinct and which gave rise to much argument in the growing debate on evolution (Crane 1976).

The energies and efforts of Miller and Stutchbury ensured the rapid growth and consolidation of the Institution's collections. Both made extensive use of Bristol's links through foreign trade as a source of new specimens. Stutchbury even had a booklet prepared for distribution to sea captains and others, outlining suitable techniques of collection and preservation (Crane 1982). In some instances dredges for shells, collecting bottles and preservatives were also supplied to those who offered to collect for him.

The intellectual standing of these first two curators was also of benefit to the Institution through the various academic connections they maintained. In this way men including Roderick Murchison (1792-1871), Richard Owen (1804-1892). Louis Agassiz (1807-1873) and Charles Lyell (1797-1875) came to be associated with the Institution. Owen and Agassiz described various specimens in the natural history and geology collections.

It is beyond doubt that the quality of the curators employed in the Institution was of enormous benefit to the museum, but the reciprocal effect on the curators seems altogether subject to question. Despite the lofty sentiments often expressed in the Institution's annual reports, the treatment of curators was often Typical of this was the appointment of Miller. less than noble. Despite declaring the importance of appointing a highly qualified individual to take charge of the collections and praising Miller's international reputation, the report for 1823 (read at the Annual Meeting of 1824) stated that the "circumstance of the institution during the preceding year not having required the actual attendance of the curator his services have hitherto been gratuitously rendered". Furthermore his second year was also on a "provisional basis" after which they would entertain the question of a salary. This appointment was, in fact, annually renewable, but in his obituary, however, the appointment was described by a sympathiser as a cause for deep regret and sorrow (J[elly], 1833)!Apparently for six hours a day, three days a week, Mr Miller "whom Baron Cuvier himself thought worthy of praise and commendation was doomed to the misery and degradation of having to 'shew the lions' of the exhibition to every ignorant and idle gazer whom curiosity and a members ticket brought thither!". Miller worked twelve or thirteen hours a day, six days a week, on the collections and it was in part this excessive confinement which led to the deterioration and collapse of his health.

This cavalier treatment of curators did not substantially improve through the century. When Edward Wilson (1848-1898) was curator the Library and Museum Association was falling on hard times and so from 1886 ceased to pay him a full and regular salary a situation which was only remedied when the museum passed into public hands in 1894. After the death of Crocker, the Assistant, in 1891, Wilson recieved "a regular, although very small salary". In 1892 this was £50, half of his 1885 salary! Wilson was a geologist with a particular interest in fossil

gastropods, but like his predecessors his knowledge extended to living mollusca. Despite his conditions of work he added many new shells to the collections including new species of land shells from Australia. He co-operated with W. H. Hudleston (1828-1909) on a catalogue of British Jurassic Gastropoda (Hudleston and Wilson 1892) and also knew Ralph Tate (1840-1901), from whom he may have obtained his Australian material.

Other curators during the nineteenth century were primarily geologists although, like E. B. Tawney (1841-1882), they worked on all the collections leaving their annotations on labels and in catalogues. W. J. Sollas (1849-1936) worked through the invertebrate collections and described a number of new species of sponge. He was appointed to the Chair of Zoology and Geology at Bristol University, in 1880 and resigned from the Museum in 1882 because the University Collection "required his entire services".

During this period a number of assistant curators were employed and several notable volunteers worked on the collections. One of these, the Rev T. G. Ponton (dates not known) was a well-known conchologist who collected local land and freshwater molluscs, and contributed a paper on the freshwater mussel Dreissena polymorpha to the Bristol Naturalists Society (Ponton 1869). Dreissena is an introduced species, discovered in the Commercial Dock, London, in 1824. A specimen was given to the Bristol Institution by W. J. Broderip (1789-1859) in 1825, and J. S. Miller introduced the species into local canals from where it spread. Ponton also provided information for Adolf Leipner's (1827-1894) list of Bristol Museum's shell collections catalogue, which together with later annotations by Wilson and others is a valuable source of information on the content of shell collections up until the turn of the century.

DEALERS

Natural history dealers were very numerous in the nineteenth century. Virtually every town and city had its local taxidermist whose work is generally well represented in museums. The direct role of dealers in the growth of museums' shell collections, was, however, much smaller. Individuals tended to buy at sales or through dealers and it was their collections which eventually passed to museums. Museums did not often go direct to shell dealers for specimens although around the end of the nineteenth century Sowerby and Fulton Ltd were selling sets of molluscs together with display notes and labels to local museums.

From the middle of the nineteenth century until the early twentieth century the Bristol natural history dealers Theodore and H. J. Charbonnier played an important role in the care and growth of the Museum's collections, but the number of shells given was insignificant compared to the collections of birds and insects which were their main stock in trade.

Earlier in the century, however, when Samuel Stutchbury was

Curator of the Bristol Institution, he obtained numerous specimens of rare shells from Australia and the West Indies through his brother Henry Stutchbury (1796-1853) who was a natural history dealer and who himself took over as curator of the Institution for a year in 1852 after his brother left for a geological post in Australia.

THE IMPORTANCE OF TRADE

In the early nineteenth century Bristol was a thriving and busy port. There were many merchant ship companies and there were probably few Bristolians with any capital who did not at least own shares in a vessel. Many of the wealthier merchant families were related by business and intermarriage. way many of the members of establishments such as the various dining clubs, the Library Society and later the Bristol Institution were ship owners or were related to one. proprietors of the Institution were quick to appreciate this and as early as 1824 were earnestly recommending "all those zealous for the prosperity of the Institution" to help enlarge the Museum's collections through the City's extensive foreign trade by "inducing captains and agents with whom they may be connected, to bestow some attention on these subjects, and forward such specimens as they may be able thus to procure." It was to this end that Stutchbury's advisory booklet (Crane 1982) was written, and ship-owning members of the Institution, including members of the Ames, Bryant, Cave, King, Poole-King, and Thorne families, are prominent among the early donors to the Museum (see list of donations given by Copp 1985a).

Bristol's shipping connections had been built on the slave trade with its triangular route which took ships to the Guinea Coast of West Africa, then to the West Indies and back to Bristol. When the slave trade was abolished for the British ships there was a slackening off of the Guinea trade but the large fleets of "West-Indiamen" remained. This emphasis on the West Indian trade also led numerous Bristolians to settle in the Caribbean area, mainly as plantation owners, or as professional men such as doctors and clerics. This has been a prominent trend in the eighteenth century especially for those fleeing Bristol's damp climate which encouraged chest ailments. Many of these settlers maintained close links with the Bristol Institution and sent back specimens. Some of the earliest items in the collections, at one time including shells, were collected by Dr Arthur Broughton between 1750 and 1796. He had been a physician at the Bristol Royal Infirmary but after a period of sick leave following a bad attack of "influenza", he settled in Jamaica. His collections were bequeathed to the Bristol Library Society and probably came into the Museum when the two institutions merged in 1870. The surviving herbarium includes type and cited specimens used in the Flora of Jamaica (see Crane 1981).

Another expatriate doctor with strong links with Bristol was Dr. J. H. Cutting of Barbados, of whom little is known. He was, however, a major contributor to the Institute's collections

between 1834 and 1841 whilst Stutchbury was curator. Among the new and rare specimens he sent were the pickled specimen of Pholadomya candida (see Morton 1980), a new sponge Dactylocalyx, and what was probably the first complete specimen of a living stalked species of sea lily (Pentacrinus sp.). The list of shell donations (Appendix 1) gives some indication of how much material was being obtained from the West Indies in the first part of the nineteenth century.

The West African Trade was revived towards the middle of the century as traders sought palm oil, ivory and other natural resources. Again this proved an abundant source of specimens. It was through sea captains that Stutchbury obtained some of the first gorilla skulls to be brought back to this country; these were described by Richard Owen (1849). Various living animals, including monkeys, zebras and lions were also collected for the West of England Zoological Society (more commonly known as Bristol Zoo), and on their death some eventually ended up on display in the Institution. Professional men and officials also took advantage of voyages and postings to this part of the world to collect specimens for the Institution. Among these was Robert Rankin, Chief Justice of Sierra Leone, who in 1836 sent natural objects of all kinds back to Stutchbury, including shells at least one of which, a pale Bolinus cornutus from the mouth of the Gambia, was figured by Reeve, in the Conchologia Iconica (1843-1878). Reeve cites Hugh Babb as the collector but Babb collected in South America although he, too, provided specimens and information to Reeve. In 1840 John H. Thwaites brought back shells from a voyage to Africa together with other marine items including a new species of sponge, Plocamia plena, later described by Sollas.

Other areas with which Bristol traded and from where shells were obtained included Newfoundland and Prince Edward Island. Towards the middle of the nineteenth century more species began to come from Ceylon (Sri Lanka) and Australia as England's influence and trade with these areas increased. Even our links with China are reflected in the shell collections, for instance through the donations of John Reeves, inspector of tea for the East India Tea Company at Canton (although it is not clear whether the donor was his son of the same name and job; see Copp 1985a).

SAILORS AND EXPEDITIONS

In addition to the captains and owners of Bristol's merchant ships, the Institute was also able to call upon the services of several members who were naval men engaged on oceanographic and surveying work. The donations in the early period of the Institutions's history clearly reflect the main themes in oceanographic work at that time, namely exploration and coastal surveying, particularly in polar regions and South America.

Among the better-known men involved in this work was Captain Sir William Edward Parry (1790-1855). In 1826, Parry and W. W. Rowland, Surgeon R.N., gave specimens collected on Parry's third expedition in search of the North West Passage. The shells were collected when on July 30th, 1825, their ship, HMS Hecla, and the accompanying HMS Fury were forced ashore at Prince Regent's Inlet where the Fury had to be abandoned. What enterprise to stop to collect shells at such at time! The ill-fated polar explorer Sir John Franklin (1786-1847) was also an honorary member of the Institution at about the same time although no shell donations are recorded from him.

Another member who sailed on naval surveying expeditions was Captain Ainsworth who in 1827 gave specimens collected by H.M. Surveying Ship Adventure along the coast of South America and the Straits of Magellan. Ten years later Lieutenant Hugh Babb R.N. (mentioned earlier) was collecting in the same area. In the 1840's Lieutenant Goldney R.N. gave specimens from Australia.

As the century developed, more civilians were involved in oceanographic research and collecting expeditions. Stutchbury had been on an expedition to Australia and the South Pacific prior to his appointment in Bristol and was aware what a source of new species such expeditions offered. In conchology the outstanding collector of the nineteenth century was Hugh Cuming began his career in Cuming (1791-1865) (Dance 1966). South America, whence he returned with a rich collection of shells in 1833, and went on to undertake two major collecting expeditions to the Philippines in the 1840's. The shells and plants which he brought back kept a whole generation of scientists busy describing new species. Most of the shells in the twenty volumes of Reeves' Conchologia Iconica came from the Cuming collection. The Bristol Institution was sent as many as a thousand shells by Cuming. The first donation in 1833 was of South American shells, and further donations in 1843 and 1849 followed his Philippine voyages.

Cuming's donations are of particular interest because they were mostly of land snails, often of new or undescribed species. The Philippines boast over 700 species of land snail and it was Cuming who drew the attention of collectors to their interest and Nowadays only the brightest attract attention as s. In 1856 G. H. K. Thwaites (1811-1882), who had left curiosities. Bristol to become curator of the Royal Botanic Gardens at Kandy in Sri Lanka, sent land shells to Cuming for identification and subsequent donation to the Bristol Institution. Land snails, particularly those from the Indo-Pacific islands, are among the most threatened of invertebrates (Solem 1974; Wells, Pyle & Collins 1983) and they are now thought to be disappearing at a rate faster than there are workers to catalogue them, so these collections made when the islands were still relatively unspoilt may be taking on a new significance in addition to their undoubted historical interest.

From the middle of the nineteenth century, investigations of

the waters nearer home were becoming more frequent and dredging for molluscs around the coast was providing much new information on species and their distribution. Two pioneers of dredging around the British Isles were George Barlee (1794-1861) and H. K. Jordan (1838-1923). Barlee provided much information on offshore distribution of molluscs to Forbes & Hanley (1849-1853) and his donations of 1846 and 1853 represent some of the earliest products of deep dredging. Jordan wrote a catalogue of British Mollusca (Jordan 1866) and although his collections are listed as being incorporated into J. R. le B. Tomlin's collection in Cardiff (Sherborn 1940; Cleevely 1983, p. 116), he also gave Bristol many specimens between 1867 and 1917.

Among the pioneer oceanographic voyages were those of the Porcupine and Shearwater (1869, 1870, 1871) which paved the way for the apotheosis of oceanographic expeditions, the voyage of the Challenger (1872-1876) (Linklater 1972). One of the men planning these expeditions was Professor W. B. Carpenter (1813-1885), son of the Bristol educationalist Dr. Lant Carpenter (1780-1840) and a member of the Bristol Institution, who in conjunction with John Gwynne Jeffreys (1809-1885) donated corals and echinoderms from the Porcupine expedition in 1869. connection of the Carpenters with the Challenger expedition ensured that specimens and copies of the monographs from the voyage also came to the museum. A later curator of Zoology, F. G. Pearcey (d. 1927; Curators Assistant 1905-1926) had sailed on the Challenger as a young man and through his connections with Sir John Murray (1814-1914), Professor D'Arcy Thompson (1860-1948), and Owen's College, Manchester, many more specimens eventually came to Bristol.

DOCTORS AND CLERICS

Doctors and clerics played a significant part in the early development of the Institution. The pursuit of natural history was seen as a suitable weekday pursuit for clerics, being a means whereby they could increase their appreciation of God's works whilst getting out amongst their parishioners, as opposed to the more solitary, library-bound study of the classics.

Some of these benefactors were also geologists of note such as Dean William Buckland (1784-1856), an important geological author, Professor of Geology at Oxford and inspirer of amateurs and students alike. He was one of the donors, in 1823, of a skeleton of a fossil Ichthyosaurus communis from Lyme Regis, which was to be the nucleus of the museum's collections. Another donor was Henry Beeke (1751-1837), Dean of Bristol, after whom the mineral Beekite was named. Although we do not have any records of shells given by these two geologists, we do have shells from a third, the Rev. Henry Jelly (1801-?) a Bath contemporary of William Smith (1769-1839), "father of English Geology" (Torrens 1975).

Predictably, a good source of shell specimens came from religious gentlemen sent abroad as missionaries, such as the Rev.

Daniel Wheeler who preached in the "South Seas" prior to 1830, and the Rev. Tucker who brought back shells from Tonga in 1846. Others may have been pastors to the British expatriate communities in British trading or colonial areas, such as the Rev. Lansdown of St. Vincent in the 1830's, or the Rev. Frederick Smith (e) (1822-1900) who brought back shells from India in 1860, and was also a geologist.

In 1886 Rev. H. Houseman gave four specimens of a new land snail, <u>Iberus housemanni</u> (Baird) from Morocco, but the most notable conchologist of the time to give shells was Rev. Philip Pearsall Carpenter (1819-1877). He described many of Cuming's land snails and was the author of the <u>Catalogue of Mazatlan Shells in the Reigen Collection</u> (Carpenter 1857). The catalogue was the outcome of purshasing 14 tons of shells from a Liverpool dealer for £50! P. P. Carpenter was the son of W. B. Carpenter, mentioned earlier, hence his connection with Bristol although he only appears to have given a few British freshwater bivalves and possibly a copy of his 'catalogue'.

Numerous doctors were actively associated with the Bristol Institution. Several of the most prominent members and benefactors were associated with the Bristol Royal Infirmary (Munro-Smith 1917). Amongst these men was the notorious Richard Smith (1772-1843) (Munro-Smith 1917), who kept his own museum of anatomical horrors at the infirmary. His prize specimens included a pair of testicles injected with mercury and a book of trial papers bound in the skin of the unsuccessful defendant. The skull of this unfortunate was often passed around at dinner parties for people to feel the criminal bumps ! His donations to the Institution's museum included a valuable series of Egyptian mummies but he also gave injected specimens of molluscs in 1832 and 1837. He is said to have died of apoplexy at a meeting of the Institution. His "jokes and stories told in a rather loud, brusque voice were long remembered".

Less colourful medical donors to the shell collections included Dr. William Bird Herapath (1796-1868), a distinguished toxicologist and member of a long established Bristol family, and Dr. Henry Riley (1797-1848) who collaborated with Samuel Stutchbury on the newly discovered remains of Thecodontosaurus and other early dinosaurs or dinosaur-like animals from Durdham Downs, Bristol (Riley & Stutchbury 1842). Dr. Richard Bright (1789-1858), discoverer of Bright's disease, typified the links upon which the Institution and its shell collection grew. He was the son of Richard Bright, merchant in the partnership of Ames, Bright and Cave, all shipowners who gave shells to the museum. Like many other notable scientists he attended Dr. Lant Carpenter's school where he met W. J. Broderip (1789-1859), conchologist and joint founder of the Zoological Society of London. Bright was employed at the Bristol Royal Infirmary and was also a geologist.

The museum's shell collection was originally founded on the collection of an Infirmary physician, Dr. Henry Lovel (c. 1753-

1823), who was well placed in Bristol society, being related by marriage to the poet Southey and acquainted with Samuel Taylor Coleridge. He died the year the Institution opened but left provision in his will for his collection, then valued at £500, to come to the museum after his wife's death. In the event she passed the collection over to the museum in 1824. Few of the specimens have survived and we can only guess at what rarities it once contained.

FAMILIES AND QUAKERS

The last major group to influence the growth of the Bristol Institution and, by inclusion, its shell collections were members of a number of long established and wealthy Bristol families, many of whom were Quakers with a deep commitment to humanitarianism and education. One of the original founders of the museum was the Quaker Edward Long Fox (1761-1835), the successor to Arthur Broughton at the Royal Infirmary. He was famous for his humane treatment of lunacy for which he was called in as a consultant to George III at Windsor. Another physician member was James Cowles Prichard (1768-1848), an expert ethnologist and, again, a member of an important Bristol Quaker family.

Later in the nineteenth century and into the twentieth century the Frys, a Quaker family who have been closely associated with Bristol's commercial development for more than 200 years, took an active interest in the museum. The collection of over 2000 tropical shells bequeathed by Miss P. A. Fry (d. 1916) forms an important part of that portion of the Bristol shell collections which survived the air raid of 1941.

The Swayne family have a long and distinguished Bristol pedigree, having produced many doctors linked to the Bristol Royal Infirmary (Munro-Smith 1917 gives a partial family tree). An early member, the Rev. George Swayne (1746-1827) of Pucklechurch, was the author of a pioneer book on pasture grasses which is preserved in the museum, and a later member, Major H. G. C. Swayne (dates not traced), donated a large series of Somaliland mammals to the museum in 1903. Swayne's Hartebeest, subspecies swaynei of the Bubal Hartebeest Alcelaphus buselaphus, is named after him. Samuel Swayne MRCS (dates not traced) gave a quagga skull to the museum in 1871 and two mollusc donations at a later date. He was long associated with the Institution and did much work in arranging and organising the natural history collections.

Some members of the Carpenter family have already been mentioned. This famous family gave rise to humanitarians including Mary Carpenter (1807-1877) and scientists like W. B. Carpenter, and their influence on the Institution lasted throughout the nineteenth century. With the demise of the Institution and its passing into public hands, the Wills family, owners of the large tobacco company, became deeply involved with

the museum and the new Art Gallery but this influence belongs to the second phase of the museum's life and did not directly affect the shell collections.

WHAT THE SHELLS TELL US

The shells incorporated in the museum collections can also tell us much about the times they were collected and the changing fortunes of species and habitats. Early nineteenth century collections tend to be rich in specimens rarely seen nowadays, such as the Prince of Orange's Flag Volute (Harpulina arausiaca) from the seas north-east of Ceylon. Sometimes this is because the collecting area is no longer visited on today's trade routes, or in other cases, it is because of the destruction of a vital habitat. Shells from Mazatlan in Mexico were at one time very popular but few dealers have any today whereas shells from Taiwan (Formosa) are rarely seen in nineteenth century collections even though today that is a major source of exotic specimens.

Many of the old shell collections contain specimens much larger than would normally be obtainable today, especially from heavily collected areas like the Philippines. Equally rare in modern collections are extensive series of land snails other than local ones. In the nineteenth century, thanks mostly to Hugh Cuming, land snails were very popular and the old identification books reflect this. Today there is not a single general guide to world land snails available. The land snails from vulnerable habitats like islands are disappearing fast under man's general onslaught on the natural environment and the same is true for the once abundant freshwater bivalve fauna of the United States. Once, every river had its own species of Unio and nineteenth century collections frequently have large series of them which, to their present owners' ignorance, often include representatives of extinct or vanishing species.

Modern collecting methods like scuba diving and the greater ease of travel in the twentieth century have drastically changed our knowledge of shells and our assessment of rarity. Old-time classics like the Golden Cowry (Cypraea aurantium) and the Glory of the Sea (Conus gloriamaris) still fetch good prices but only because of the historic and exotic connotations. At one time it was said, apocryphally, that you could only obtain a Golden Cowry from the neck of a Fijian chieftain, which was not easy considering that the Fijians were cannibals. Nowadays we know this to be somewhat untrue (Dance 1969) and the Golden Cowries are obtained in reasonable numbers, but never enough to meet Other old-time rarities are now considered common, or disregarded altogether. The volute <u>Harpulina lapponica</u> was considered a rare shell in the 1820's, fetching around 7 guineas, as was the now commonly available Regal Murex (Hexaplex regius) from Pacific North America. In the early nineteenth century the rarest and most sought after shell was that of a heteropod gastropod, the Glassy Nautilus (Carinaria cristata). One was given to Bristol Museum in 1834 but today (if we could find it

!) it would pass unnoticed by collectors. This knowledge of the changing value and abundance of shells helps greatly when assessing the value of old collections in their context and can also be frequently put to use in dating undocumented collections.

Conclusions

Assessments of the value of museum natural history collections frequently concentrate on the presumed number of type and figured specimens that they contain, or on what important names are associated with them. Both criteria can be applied to the shell collections in the City of Bristol Museum & Art Gallery. There are certainly some taxonomically important specimens in the collection and at one time there were many more although it is not known whether or not they were lost in the air raid of 1940. Specimens, many of which survive, were also given by most of the well-known conchologists of the nineteenth century. Although we cannot trace our type specimens and many of our rare or spectacular shells are known to have been destroyed, this does not detract from another and to my mind greater value of the collections.

A study of the overall composition of shell collections and the way in which they grew gives us an insight into a great variety of aspects of nineteenth century life. The source of specimens and the changing emphasis on different collecting areas through time tells us much about the development of trade and the growing communications with remote parts of the world. In Bristol this is shown by the predominance of West Indian material and the gradual increase of shells from the Indian and Pacific Oceans.

The scientific emphasis was strong in Bristol's collections through the influence of the curators and the Institution's close links with the Bristol Royal Infirmary. One aspect of this is the way in which the development of oceanography can be traced through the museum collections.

The recurrence of the same family names both individually and in conjunction either by marriage or business is itself a reflection of the sociology of the middle and upper classes in Bristol through the century, especially the close-knit social structure and emphasis on education and self improvement. The close ties which professional men maintained with their home city are shown by the amount of material sent back by those living or stationed abroad.

The changing content of the collections partly reflects the changing fashions in study through the nineteenth century; for instance, there is a greater emphasis on local shell collections and a decrease in foreign land shell donations towards the end of the century. The specimens collected have their own tale to tell of fashions in collecting and the changing fortunes of both species and favourite collecting areas.

This different approach to the value of collections, away from the unbalanced assessment of their strict scientific worth, to a broader context (of which science is a part) enables us to appreciate them in a more complete way and perhaps even gain some deeper understanding of our own activities.

ACKNOWLEDGEMENTS

I thank Dr. M. D. Crane for constructive criticism and information.

REFERENCES

- ALLEN, D. E. 1973. The naturalist in Britain: a social history. Harmondsworth: Allen Lane (also Penguin Books 1978).
- BARKER, W. R. 1906. The Bristol Museum and Art Gallery: The development of the institution during a hundred and twenty years. Bristol: Arrowsmith.
- CARPENTER, P. P. 1857 <u>Catalogue of the collection of Mazatlan shells in the British Museum collected by Frederick Reigen.</u>
 London: Trustees of the British Museum. (Also privately published, Warrington, 1855-1857.)
- CLEEVELY, R. J. 1983. World palaeontological collections. London: British Museum (Natural History)/ Mansell.
- CONYBEARE, W. D. 1836. A General Memoir of the Bristol Institution from its Commencement in 1820 to the meeting of the British Scientific Association. Pamphlet. Bristol: Gutch and Morton.
- COPP, C. J. T. 1985a. An alphabetical list of shell donations to the Bristol Museum from 1823 to 1982. SWNSCRU Newsletter 1.
- ---- 1985b. Entomological collections in the City of Bristol Museum and Art Gallery. SWNSCRU Newsletter 1(3).
- ---- in prep. The development of documentation procedures in the City of Bristol Museum & Art Gallery. In proposed book on museum documentation procedures. Museum Documentation Association.
- CRANE, M. D. 1976. <u>Trigonia</u> A Living Fossil. <u>City of Bristol</u>
 <u>Museum & Art Gallery Information Sheet. Geology Series.</u>
- ---- 1981. Arthur Broughton, a late eighteenth century botanist in Bristol and Jamaica. Archives of Natural History 10, 317-330.
- --- 1982. Samuel Stutchbury's <u>Brief Directions for Preserving</u> and <u>Bringing Home Objects of Natural History</u>, 1832. <u>South</u>

- West Natural Science Collections Research Unit Newsletter 1, 13-14.
- ---- 1983. Samuel Stutchbury (1798-1859), naturalist and geologist. Notes and Records of the Royal Society 37, 189-200.
- DANCE, P. 1966. Shell collecting: an illustrated history. London: Faber and Faber.
- --- 1969. Rare shells. London: Faber and Faber.
- ELKIN, P. 1975. Treasure in store: the Bristol Museum storage project 1972-1974. Museums Journal 75, 57-60.
- FORBES, E. & HANLEY, S. 1853. A history of British Mollusca and their shells. 4 vols. London: Van Voorst.
- HUDLESTON, W. & WILSON, E. 1892. A catalogue of British Jurassic Gastropoda. London: Dulau.
- J[ELLY], H. 1833. Biographical sketch of J. S. Miller, Esq., A. L. S. <u>Bath and Bristol Magazine or Weston Miscellany</u> 2, 111-122.
- JORDAN, H. K. 1866-1870. A. catalogue of British Mollusca. [Mentioned by his obituarist but not traced.]
- LINKLATER, E. 1972. The <u>Voyage</u> of the <u>Challenger</u>. London: John Murray.
- MILLER, J. S. 1822. List of land & freshwater shells occuring in the environs of Bristol with observations. <u>Annals of Philosophy</u> 19,
- MORTON, B. 1980. Anatomy of the "Living Fossil" Pholadomya candida Sowerby 1823. vindensk Meddr. Dansk. Naturh. Foren. 142, 7-101.
- MUNRO-SMITH, G. 1917. A history of the Bristol Royal Infirmary. Bristol: Arrowsmith.
- OWEN, R. 1849. Osteological contrbutions to the natural history of Chimpanzees (Troglodytes) including the description of the skull of a large species (Troglodytes gorilla Savage) discovered by Thomas Savage M. D. in the Gaboon Country, West Africa. Transactions of the Zoological Society of London 3, 381-422, pls. LV111-LX111. (See also Proc. zool. Soc. (for 1848) 16, 27-35 and Trans. Zool. Soc. (for 1851 & 1862).
- PONTON, T. G. 1869. The wandering mollusc: <u>Dreissena polymorpha.</u>

 Proceedings of the Bristol Naturalists Society 4, 3-
- RATCLIFFE, J. 1984. Botany collections at the City of Bristol

- Museum and Art Gallery. SWNSCRU Newsletter 1, 1-18.
- REEVE, L. R. 1843-1878. Conchologica Iconica. 20 vols. London: L. Reeve & Co.
- RILEY, H. & STUTCHBURY, S. 1840. A description of various fossil remains of three distinct saurian animals recently discovered in the Magnesian Conglomerate nr. Bristol.

 Transactions of the Geological Society of London (2) 5, 349-357, pls. 29-30.
- SHERBORN, C. D. 1940. Where is the ---- Collection? Cambridge: Cambridge University Press.
- SOLEM, A. 1974. The Shell Makers: an introduction to the Mollusca. New York: John Wiley & Sons.
- TAYLOR, J. W. 1902. Monograph of the land & freshwater Mollusca of the British Isles. Part 8, pp. 1-52. (also published as a bound volume, with parts 8 to 13). Leeds: Taylor Brothers.
- TORRENS, H. S. 1975. The Bath Geological Collections. Newsletter of the Geological Curator's Group 1, 88-108.
- WELLS, S. M., PYLE, R. M. & COLLINS, N. M. 1983. The <u>IUCN</u>
 <u>Invertebrate Red Data Book</u>. Gland, Switzerland: IUCN.

C. J. T. Copp
Assistant Curator, Natural History
City of Bristol Museum and Art Gallery
Queen's Road
Bristol BS8 1RL

Local Biological Recording Centres & the Micro User J.Lee

The continued growth of Micro Computer ownership in this country, linked with the ever increasing power of these machines, promises to have considerable future impact upon the natural history recording business. For some of the most widely used machines, expansion options are increasingly available affording individual users considerable data handling and computing power. Further, individual machines may be linked to form 'Networks' via the telephone system enabling superior communication in the form of "electronic mail", "bulletin boards", and the use of shared facilities such as databases. This developing facility has expanded the potential of the individual micro enormously and there are good reasons for supposing that decentralised computing based upon shared facilities will be of considerable importance in the future.

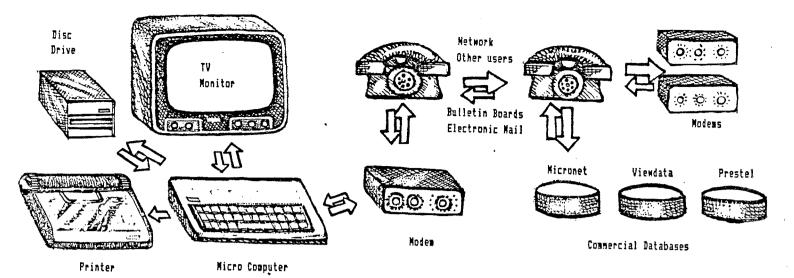
The increasing power of the micro is illustrated well in the case of the Acorn PBC B. The very large market created by wide sales has resulted in the availability of a huge variety of development options for this machine, both in terms of programmes, (often available in chip form, internally fitted, and a permanent addition to the machine's capabilities) and peripherals such as data storage disk drives, printers, and memory expansion units. In the last year for example, several add-on processing units have become available, enabling BBC B users to upgrade and to use the sophisticated IBM.PC and CP/M businss programmes. Upgrades of this sort vastly increase the inboard memory of the BBC B as well as enabling the

use of Winchester hard disk storage systems (of capacities of over 100 Megabytes). For the future, Phillips, the BBC and Acorn are at present jointly developing computer interactive video systems based upon laser read disks, with Gigabyte capacity. The launch of this new technology is promised for 1986, to coincide with the completion of 'The Doomsday Project', and aims to exploit a computer based training industry worth an estimated \$50 million per annum.

There are currently available many powerful programmes for exploiting such computing powers, often in 'chip' form. Examples range from a choice of computer languages, word processors and databases with inbuilt statistical analytical capabilities, to graphic programmes and printer controllers. These fairly low cost programmes give the user considerable flexibility in terms of data handling and collation (Database), data manipulation (Word processor), and data output (the printing of formatted reports, maps, tables, charts etc). Both the inboard memory and the storage capacity of Micros are becoming less and less limiting factors in terms of serious scientific and business application.

With this in mind, recent developments in the field of communication between micros can be seen to be very significant. Via the telephone system, the facilities and the DATA of individual micro users can now be shared, (called 'Networking), main frame databases accessed, and a variety of almost instantaneous lines of communication opened (electronic mail). Different micro makes can also be networked together.

Figure 1



Groups of users may develop Networks of considerable power based upon BBC or similar micro units, and utilise shared facilities (eg. Hard Disk storage) and an unlimited variety of information may be communicated almost instantaneously in the form of data searches, maps, charts, high quality print, lists and moving graphics etc. Communication is considered to be the fastest growing area in micro computing.

Decentralised computing of the type outlined may prove to have many advantages to offer to those engaged in Natural History recording, and interesting questions emerge regarding the future.

- Will 'Networks' under the collective control of groups of field workers and specialists tend to hold the most up-to-date information.
- 2. How will LBRCs relate to 'alternative' sources of data held by local recording 'Networks'.
- 3. Will the bargaining position of 'alternative' databases be strengthened in terms of demands for better servicing (and perhaps patronage) from recipient institutions?

4. Will freedom from political constraints (ie.county and district boundaries) give 'alternative' databases an advantage over some LBRCs, in terms of a coverage based upon geographic, and biological criteria?

At what rate Micro computer facilities are adopted, and in which direction they lead are matters for speculation, however, LBRCs clearly need to be aware of and very responsive to present developments.

A possible problem with preservation of insects in alcohol

There is a rather enigmatic statement in the latest issue of Antenna (Bulletin of the Royal Entomological Society) 8(4); p.201. In a report on the results of tree fogging a statement is made to the effect that "some Diptera in particular may deteriorate irretrievably after preservation in alcohol for more than two years". The large numbers of adult (and larval insects) collected by fogging in tropical rain forests does obviously present a problem of curatorial nature. It will inevitably be several years before material can be sorted beyond the order level, except in the odd family a particularly keen taxonomist is interested. In the meantime evaporation, bleaching, etc., can take its toll.

Peter Cranston of the BM(NH) kindly responded to my enquiry and states (in litt., 4 Dec. 1984) that in his area of interest (principally chironomids) specimens lose colour and are difficult to macerate after a period of a decade or more. Two to three year old material in his experience were still suitable for making good slide preparations. He knew of no published accounts of this phenomenon.

Here we have another example of a lack of apparently necessary research by conservation scientists in the field of natural history in museums. They are almost to a man employed on the human history side of things.

E. G. Hancock Bolton Museum



DEPARTMENT OF THE ENVIRONMENT

Room 11/09

Tollgate House Houlton Street Bristol BS2 9DJ

Telex 449321

Direct line 0272-218649 Switchboard 0272-218811 GTN 2074

Dr P E J Wheatcroft Hornilan Museum London Road Forer Hill LONDON SE23 3PQ

Your reference

Our reference

Date

July 1984

Dear Dr Wheatcroft

WILDLIFE AND COUNTRYSIDE ACT 1981 - EGG COLLECTIONS

- 1. Thank you for your letter of 12 June about egg collections. I am sorry I was unable to let you have a reply in time for your recent committee meeting.
- 2. As far as donated egg collections are concerned, you need to satisfy yourself that they were legally obtained. As a general rule, if the eggs were collected pre-1954, then they should be acceptable. I understand that collections are usually wanted by museums only where detailed documentation on the originals etc of the eggs is available, so it should be evident in most cases how old the eggs are.
- 3. The sale of egg collections requires to be individually licensed by this Department. The advice from our Scientific Advisers the Nature Conservancy Council, is that a they would not recommend the granting of sale licences unless the recipient is bona fide museum, in which case an exemption may be made.
- 4. I hope you find this letter of some assistance.

Yours sincerely

PETER HEATH

Wildlife Division

-WEST MIDLANDS AREA-MUSEUM SERVICE

Also available to museums outside the West Midlands area, and to private individuals.

M. WINSTON-SMITH TAXIDERMIST

BIRDS • FISH • MAMMALS • REPTILES
5 Pigeon Green,
Snitterfield
Stratford-upon-Avon
Tel: 0789 731 485

Taxidermy is the art of preserving and mounting natural history specimens in a lifelike manner; this is the correct definition of the word although unfortunately it is rarely adhered to as, in these days of mass unemployment, more and more people are turning to taxidermy to make a living rather than a work of art. Contemporary taxidermy therefore often brings to mind lumpy contorted and asymetrical objects so far removed from the original specimen as to be almost unrecognisable and in no way lifelike.

I say this not to flatter my own art but merely to point out that no amateur can possibly compete with the experience of the professional in the same way that no pictorial artist pretends that he has magic brushes or colours with which he creates masterpieces for he knows that only through wide experience and practise of the technicalities involved can he succeed in delighting people. Seeing the ease with which he handles and achieves his art, one may be missled into thinking the aquisition of such talent could be equally simple; so it is with taxidermy and in this advertisement I offer you not an ordinary service but one based on total devotion to my art and the variations therein.

I offer to supply not only mounted specimens, or to mount those of your own, but also to work with old specimens, bringing back their lost beauty, relaxing and remounting previously mounted or study skins and restoring colours faded by time & light. Seemingly trivial tasks can also be accomplished such as repairing split legs of birds, preening, recasing and securing specimens from the attacks of insects.

These are a few of the services available and I feel sure that even if you do not come within the West Midlands Area, (hence eligible for the grant offered by the Area Service), you will still find my work excellent value and quality.

INSECT AND SPIDER COLLECTIONS OF THE WORLD

A new work entitled "Insect and Spider Collections of the World" is being compiled by Dr. Ross H. Arnett, Jr., Florida State Collection of Arthropods, and Dr. G. Alan Samuelson, Bishop Museum. The purpose of this is to produce a standard list of collections of insects and spiders located throughout the world. This work will be useful both for the location of specimens and, with the acronyms, a way to cite the location of specimens in publications.

Each collection will be described by giving the size of the collection either by citing the number of drawers, boxes, slides, and vials, or by the number of specimens they contain. The names of the curators will be listed, along with notes on special collections, the regions covered, and similar data. Each collection is assigned an acronym unique to that collection. This "coden" is standardized by containing four letters. By using four letters, neither less, nor more, each collection will have a distinctive acronym, and there are enough possible combinations of four letters to enable us to add collections as needed without changing any codens.

There have been several recent attempts to produce lists of acronyms for collections. The most comprehensive was published in 1969 (now out-of-print) for the collections of Coleoptera of North America. Another list for Lepidoptera covered the entire world but did not give addresses and created about 70 coden "synonyms." The present work will include all these acronyms and add many more.

We are eager to make this book as complete as possible. We also are planning for easy update by entering all data into a computer file. We hope these codens will be universally acceptable and usable in entomology.

The enclosed questionnaire has been and is being sent out to all known institutions with insect and spider collections in their care. This form may be duplicated and distributed to those in charge of any known collection including private collections. We will appreciate your help in distributing these and thereby saving postage.

Please note that we will <u>not</u> include any private collections unless they are registered with a public collection. The reason for this is apparent when our previous directory is examined and it is noted that most of the private collectors have moved during the past 15 years, many have given their collection away, or they have passed on. Users of the previous work are unable to find out where the collection is now located.

Several museums have offered to register private collections which enables us to include these collections in this directory. In these cases, we give the name and address of the museum besides the address where the collection is now located. Registering a collection with a museum does not commit the collection to the museum. It merely means that the museum has agreed to always keep a record of the location of the collection. Thus if it is moved, the museum is notified, and then anyone trying to reach the collector is able to find the new address, or if the collection is disposed of, it can be located through this service. Private collectors who have not registered their collection with a museum, but who were previously assigned an acronym will continue to be listed, but with the notation: "permanent address unknown," or "refused to supply permanent address."

The questionnaire should be returned by airmail as soon as possible. At present we hope to have the work printed early in 1985.

Geo. Region: Date received:	Coden:
QUESTIONNAIRE FOR "INSECT AND SPIDER COLLECTION	
Name of collection:	
Mail address	
(Zip)Cou	ntry
Sponsorship of collection: Private institution []; Federal []; S	tate or Province []; Other
Coden:(Must be 4 letters; May be changed if not alreated by another collection).	eady in use but only if not dupli-
Director (Dr., Mr., Ms., etc.)	Phone:
Professional staff:	
(Please add additional professional staff on back of questionnaire.	or send copy of your directory)
Description of collection (Include number of specimens in collection reverse side or separate sheet for more space; we reserve the necessary):	
	•
Special collections:	
Special Collections.	
Type of housing (drawers, boxes, etc.):	
Publications sponsored:	
Private collections of individuals affiliated (Individuals will not	t be included unless they give, in
addition to their home address, a permanent address, e.g., Univers reached if they change residence):	ity or Museum, where they may be

PLEASE RETURN NO LATER THAN DEC. 31, 1984 to: Dr. Ross H. Arnett, Jr., Florida State Collection of Arthropods, P.O. Box 1269, Gainesville, FL 32602, USA,

BOOK REVIEW

T \Box n) Rhal. curator C L D 4. for amateur or South Eas + 0 1 nates Museum - note seum Service Area Museum S , 72pp. 14, 18P.

>O O 904752 O 70001 о. О. ٠<u>٠</u>

extra That GUIDELINES but with ey 40 edition a New Museum ce the first to DIM This booklet is similar in outline No.2 Setting up and Running a New information and updatings since the publication in November 1980.


Nine main sections outline Thinking and planning; Museum management; Collecting and documenting; The enemies and how to defeat them (security of collections); Conservation; Displays; Reserve collections; Exhibitions and events and finally The visitor isplays; Re inally The

1 1 1 1 1 criticisms I have relate to sub-section 5.3 s several of the scientific names under the insectations are incorrect (largely typing errors) and the craip bars by the drawings would be better that at booklice ... are a an active threat. pests to damage φ 0 45000 curators may E сталсе, дападе 4. 10 4. than some other e biology page 30 t rather th e E O magnification values. Some question the statement on symptom of bad conditions. They may take longer than 1 Qiven illustrations ar feel that scale ů. T collections ni ni 3

4---ΦŒ use of chemicals such as Vapona and Paradichlorobenzen mentioned and a note to take care is included. A repri d I am sure benefit from the information in J. Lee's BCG Newsletter Vol.3 whiting in The use of chemicals such Museums am sure Jes in Mu Destinide MOUL D (1) (1) (2)

publication of our 重 仁 可 **+** this. aimed at the "amateur" curator within the pages o "professional" newsletter, particularly as there relatively few references to the natural sciences pleased to find it well structured, informative, attention reviewing (1) (1) (4) within structured, Following initial apprehension on aimed at the "amateur" curator wit "professional" newsletter, nartion and worthy punos á a

Halfpenny (_)



BIOLOGY CURATORS' GROUP NEWSLETTER INDEX TO VOLUME 3

```
Anderson, S.
                        157
_ Ashley, P.J.
                        466-72
                        358-66
 Brinklow, R.
 Coles, A.
                        345
                        489-97
 Copp, C.J.T.
                        474--5
 Edmondson, J.
 Ely, W.A.
                        249-63, 409-18, 464-5
 Erwin, D.G.
                        3-8, 31-34, 176-9
 Francis, K.
                       498-503
 Garland, S.P.
                       71-105, 422-3, 504-16
 Gotto, R.V.
                       1-2
 Greenwood, E.F.
                       108-114
 Hackney, C.R.
                       14
 Hackney, P.
                        8-12
 Halfpenny, G.
                        273-320
 Hancock, E.G.
                       156, 232, 420-1
 Harding, P.T.
                        108-14, 445-63
 Harrison, D.L.
                        236-7
 Holmes, J.M.C.
                        38-41
 Horie, C.V.
                        331-7, 466-72
 Ingle, R.
                       158-63
 Kettle, R.
                        330
 Lansdell, A.
                        49
                       245-8, 556-64
 Lee, W.J.
 Legg, G.
                       244, 571-5, 588
                       58, 531-3, 589-90
 Lingwood, P.F.
                        36-7
 Linnie, M.
 Lloyd, E.
                       51-2
 McKee, M.
                       15-21
 Mengel, M.J.
                       59-61
 Morgan, M.J.
                       441
 Morton, O.
                       12-13
 Nash, R.
                       22-27
 Newton, A.
                       115-20
 O'Connor, J.P.
                       38-41
 O'Riordan, C.E.
                       38-49
 Pettitt, C.
                       106, 183
 Picton, B.E.
                       30-1
 Reid, G.
                       576-85
 Riley, T.H.
                       71-105
 Robinson, P.J.
                       152-5
 Ross, H.C.G.
                       22-5, 28--9
 Seddon, B.A.
                       368-9, 517-8
 Speight, M.C.D.
                       222
 Steward, D.
                       273-304
 Stewart, N.F.
                       55-7
 Taylor, M.A.
                       55-7, 343-4.
 Turk, S.M.
                       548-55
 Wallace, I.D.
                       180-1
 Walley, G.
                       541-7
                       71-105, 187-198, 370-408, 504-516, 586-7
 Whiteley, D.
 Woodward, F.R.
                       565-70
```

```
12-13
Algae
Anatomical Inventory Project of the
   American Ornithologists Union
                                      59-61
                     16, 295-7, 576.85
Aquaria
Art, Wildlife
                     18, 20-5
Arthur Hall; Butterfly Collector
                                        588
'Balfour' Teaching Herbarium, Perth Museum
                                                55-7
Barber's Fluid
                         222
Bats, Legal Trade in
                         325--7
Belfast, Queen's University
                                        1--2
Belfast, Ulster Museum
                                        3 - 34
                          32-3, 108-14, 370-408, 443-65
Biological Recording
                          489-516, 541-55
Biological Records Centre
                                445--63
Biological Site Recording at Sheffield
                         504--16
   City Museum
Biological Curators' Group News, Reports
   A.G.M. etc...
                          64..70, 123-4, 174..5, 224-32
                           269-72, 346-50, 427-35, 536-7
Birds Eggs, Theft of
                          152-5
Birds Eggs, Displays of
                          345, 354
Birmingham City Museums and Art Gallery
   Natural History Department
                                   368--9
Bolton Museum
                                   601-2
Book Reviews & Notices
                          53-4, 121-2, 128, 164-71, 210-18
                           267, 418-9, 475-80, 535, 595-604
                          571--5
Booth Bird Labels
                          571~5, 588, 600
Booth Museum, Brighton
Botanical Collections,
   Dorset
                          115-20
   Dundee:
                          363--4
   Sheffield
                           83-6
                           285-8, 297-302
   Stoke
   Ulster
                            9-14
Botanical Gardens, Belfast
Botanical Society of the British Isles
                                            534
Brighton, Booth Museum
                          571-5, 588, 600
Bristol Museum & Art Gallery,
   Biological Species Recording
                                       372-5
Buckinghamshire County Museum,
   Biological Species Recording
Bynes Disease
                                       420-1
Classification Scheme, Natural History (Stoke)
                                                    305-20
Collecting Policies
                                       3, 77, 343-4
Colourants, Bird Feathers
                                       466-72
                                        32-4, 449, 371-5
Computers
Conservation, Bird Specimens (Manchester)
                                               331-7
Constitution (B.C.G.)
                                       132 - 3
Cornish Biological Records Unit
                                       548-55
Curator
                                       598
Curators' Course
                                       438-44
Dealers in Natural History, London 1822
                                             589-90
Delusory Parasitosis
                                       240-4, 323-4
Diploma Practical Examination & the Biologist
Dorset County Museum Herbarium
                                       115--20
Dublin, National Museum of Ireland
                                       38-41
Dublin, Trinity College, Zoology Museum
Dundee Museums & Art Galleries, Natural
   History Collections
                                       358-66
Duties of Natural History
                                       531--3
```

Earthlife	591		
Entomology, Journals	422-3		
Entomology, M.O.D.	235		
Environmental Survey (Stoke)		443-4	
Exeter, Royal Albert Memoria	1 Museum		
Biological Species Record	ing	376-9	
Fenscore	106, 183		
Fluid Preservatives	222, 245-8		
Found, H.M.S. Sylvia	58		
Freeze Driers	157		
Further to the National Butt	erfly		
Museum Sale	565-70		
Grand Opening of the "Chatea	u Challenge:	r '68"	245-8
Harrison Zoological Museum			
Hereford City Museum, Biolog			
Species Recording	390-91		
H.M.S. Sylvia	58		
Holarctic Avian Speciation A		328-9	
Illustrations	20-5		
Insect Genitalia Glue	128		
Ipswich Museum, Biological S		rdina	381
Leicestershire Museums, Art			
& Records Service, Biolog		s Recordin	g 382 - 9
Licence to Possess an Illega	_		586 - 7
List of Birds with Known Fea	_		
Live Animal Displays	cher colour	_	7, 576-85
Live Plant Displays		14	7, 370-03
Local Record Centres & the E	R C	T- 1	
Cooperation or Conflict		464-5	
Local Records Centres & Envi	ronmontal	404-2	
Recording: Where do we go		19907	
London Man in Court for Thef			
Theft of Eggs from 23 Mus	-	152 - 5	
= -	eulis	132-3	
Manahartar Masaam Dird Call	ortz Bonottat	ion	331_7
Manchester Museum, Bird Gall	-	ion	331-7
Merseyside County Museums, E	-		331-7
Merseyside County Museums, E Species Recording	iological	392-6	331-7
Merseyside County Museums, E Species Recording Meteorological Station (Shef	iological	392-6 102-5	331-7
Merseyside County Museums, E Species Recording Meteorological Station (Shef Metropolitan Counties, aboli	iological field) tion	392-6 102-5 436-8	331-7
Merseyside County Museums, E Species Recording Meteorological Station (Shef Metropolitan Counties, aboli Ministry of Defence, Entomol	iological field) tion ogy	392-6 102-5	331-7
Merseyside County Museums, E Species Recording Meteorological Station (Shef Metropolitan Counties, aboli Ministry of Defence, Entomol Model Displays	field) tion ogy 34	392-6 102-5 436-8	331-7
Merseyside County Museums, E Species Recording Meteorological Station (Shef Metropolitan Counties, aboli Ministry of Defence, Entomol Model Displays Monks Wood (Records Centre)	field) tion ogy 34 445-63	392-6 102-5 436-8 235	331-7
Merseyside County Museums, E Species Recording Meteorological Station (Shef Metropolitan Counties, aboli Ministry of Defence, Entomol Model Displays Monks Wood (Records Centre) Museum of the Year 1982 (Sto	field) tion ogy 34 445-63 ke)	392-6 102-5 436-8 235	331-7
Merseyside County Museums, E Species Recording Meteorological Station (Shef Metropolitan Counties, aboli Ministry of Defence, Entomol Model Displays Monks Wood (Records Centre) Museum of the Year 1982 (Sto Mystery of the Trout that was	field) tion ogy 34 445-63 ke) s a Salmon	392-6 102-5 436-8 235	331-7
Merseyside County Museums, E Species Recording Meteorological Station (Shef Metropolitan Counties, aboli Ministry of Defence, Entomol Model Displays Monks Wood (Records Centre) Museum of the Year 1982 (Sto Mystery of the Trout that wa National Biological Recordin	field) tion ogy 34 445-63 ke) s a Salmon	392-6 102-5 436-8 235 184 49 458-63	
Merseyside County Museums, E Species Recording Meteorological Station (Shef Metropolitan Counties, aboli Ministry of Defence, Entomol Model Displays Monks Wood (Records Centre) Museum of the Year 1982 (Sto Mystery of the Trout that wa National Biological Recordin National Butterfly Museum	field) tion ogy 34 445-63 ke) s a Salmon	392-6 102-5 436-8 235 184 49 458-63 125, 473,	
Merseyside County Museums, E Species Recording Meteorological Station (Shef Metropolitan Counties, aboli Ministry of Defence, Entomol Model Displays Monks Wood (Records Centre) Museum of the Year 1982 (Sto Mystery of the Trout that wa National Biological Recordin National Butterfly Museum National Museum of Ireland	field) tion ogy 34 445-63 ke) s a Salmon og Schemes	392-6 102-5 436-8 235 184 49 458-63 125, 473, 38-41	565-70
Merseyside County Museums, E Species Recording Meteorological Station (Shef Metropolitan Counties, aboli Ministry of Defence, Entomol Model Displays Monks Wood (Records Centre) Museum of the Year 1982 (Sto Mystery of the Trout that wa National Biological Recordin National Butterfly Museum National Museum of Ireland National Plan for Systematic	field) tion ogy 34 445-63 ke) s a Salmon og Schemes	392-6 102-5 436-8 235 184 49 458-63 125, 473, 38-41	565-70 176-81
Merseyside County Museums, E Species Recording Meteorological Station (Shef Metropolitan Counties, aboli Ministry of Defence, Entomol Model Displays Monks Wood (Records Centre) Museum of the Year 1982 (Sto Mystery of the Trout that wa National Biological Recordin National Butterfly Museum National Museum of Ireland National Plan for Systematic National Register of Type of	field) tion ogy 34 445-63 ke) s a Salmon og Schemes	392-6 102-5 436-8 235 184 49 458-63 125, 473, 38-41	565-70 176-81
Merseyside County Museums, E Species Recording Meteorological Station (Shef Metropolitan Counties, aboli Ministry of Defence, Entomol Model Displays Monks Wood (Records Centre) Museum of the Year 1982 (Sto Mystery of the Trout that wa National Biological Recordin National Butterfly Museum National Museum of Ireland National Plan for Systematic National Register of Type of National Sound Archive	field) tion ogy 34 445-63 ke) s a Salmon og Schemes Collection Figured Ma	392-6 102-5 436-8 235 184 49 458-63 125, 473, 38-41	565-70 176-81
Merseyside County Museums, E Species Recording Meteorological Station (Shef Metropolitan Counties, aboli Ministry of Defence, Entomol Model Displays Monks Wood (Records Centre) Museum of the Year 1982 (Sto Mystery of the Trout that wa National Biological Recordin National Butterfly Museum National Museum of Ireland National Plan for Systematic National Register of Type of National Sound Archive Natural History Classificati	field) tion ogy 34 445-63 ke) s a Salmon og Schemes Collection Figured Ma	392-6 102-5 436-8 235 184 49 458-63 125, 473, 38-41 sterial 592	565-70 176-81
Merseyside County Museums, E Species Recording Meteorological Station (Shef Metropolitan Counties, aboli Ministry of Defence, Entomol Model Displays Monks Wood (Records Centre) Museum of the Year 1982 (Sto Mystery of the Trout that wa National Biological Recordin National Butterfly Museum National Museum of Ireland National Plan for Systematic National Register of Type of National Sound Archive Natural History Classificatin (Stoke on Trent)	field) tion ogy 34 445-63 ke) s a Salmon og Schemes Collection Figured Ma	392-6 102-5 436-8 235 184 49 458-63 125, 473, 38-41	565-70 176-81
Merseyside County Museums, E Species Recording Meteorological Station (Shef Metropolitan Counties, aboli Ministry of Defence, Entomol Model Displays Monks Wood (Records Centre) Museum of the Year 1982 (Sto Mystery of the Trout that wa National Biological Recordin National Butterfly Museum National Museum of Ireland National Plan for Systematic National Register of Type of National Sound Archive Natural History Classificati (Stoke on Trent)	field) tion ogy 34 445-63 ke) s a Salmon og Schemes Collection Figured Ma	392-6 102-5 436-8 235 184 49 458-63 125, 473, 38-41 s terial 592 305-20	565-70 176-81
Merseyside County Museums, E Species Recording Meteorological Station (Shef Metropolitan Counties, aboli Ministry of Defence, Entomol Model Displays Monks Wood (Records Centre) Museum of the Year 1982 (Sto Mystery of the Trout that wa National Biological Recordin National Butterfly Museum National Museum of Ireland National Plan for Systematic National Register of Type of National Sound Archive Natural History Classificati (Stoke on Trent) Natural History in the Natio of Ireland, Part I	field) tion ogy 34 445-63 ke) s a Salmon og Schemes Collection Figured Ma on Scheme	392-6 102-5 436-8 235 184 49 458-63 125, 473, 38-41 s terial 592 305-20 38-41	565-70 176-81
Merseyside County Museums, E Species Recording Meteorological Station (Shef Metropolitan Counties, aboli Ministry of Defence, Entomol Model Displays Monks Wood (Records Centre) Museum of the Year 1982 (Sto Mystery of the Trout that wa National Biological Recordin National Butterfly Museum National Museum of Ireland National Plan for Systematic National Register of Type of National Sound Archive Natural History Classificati (Stoke on Trent) Natural History in the Natio of Ireland, Part I	field) tion ogy 34 445-63 ke) s a Salmon og Schemes Collection Figured Ma on Scheme	392-6 102-5 436-8 235 184 49 458-63 125, 473, 38-41 sterial 592 305-20 38-41 ntal	565-70 176-81
Merseyside County Museums, E Species Recording Meteorological Station (Shef Metropolitan Counties, aboli Ministry of Defence, Entomol Model Displays Monks Wood (Records Centre) Museum of the Year 1982 (Sto Mystery of the Trout that wa National Biological Recordin National Butterfly Museum National Museum of Ireland National Plan for Systematic National Register of Type of National Sound Archive Natural History Classificati (Stoke on Trent) Natural History in the Natio of Ireland, Part I Need of Local Authorities for	field) tion ogy 34 445-63 ke) s a Salmon og Schemes Collection Figured Ma on Scheme	392-6 102-5 436-8 235 184 49 458-63 125, 473, 38-41 sterial 592 305-20 38-41 ntal 493-503	565-70 176-81
Merseyside County Museums, E Species Recording Meteorological Station (Shef Metropolitan Counties, aboli Ministry of Defence, Entomol Model Displays Monks Wood (Records Centre) Museum of the Year 1982 (Sto Mystery of the Trout that wa National Biological Recordin National Butterfly Museum National Museum of Ireland National Plan for Systematic National Register of Type of National Sound Archive Natural History Classificati (Stoke on Trent) Natural History in the Natio of Ireland, Part I Need of Local Authorities for Information New Natural History Section	field) tion ogy 34 445-63 ke) s a Salmon og Schemes Collection Figured Ma on Scheme	392-6 102-5 436-8 235 184 49 458-63 125, 473, 38-41 sterial 592 305-20 38-41 ntal 493-503 n's	565-70 176-81
Merseyside County Museums, E Species Recording Meteorological Station (Shef Metropolitan Counties, aboli Ministry of Defence, Entomol Model Displays Monks Wood (Records Centre) Museum of the Year 1982 (Sto Mystery of the Trout that wa National Biological Recordir National Butterfly Museum National Museum of Ireland National Plan for Systematic National Register of Type of National Sound Archive Natural History Classificati (Stoke on Trent) Natural History in the Natio of Ireland, Part I Need of Local Authorities for Information New Natural History Section Museum & Art Gallery	field) tion ogy 34 445-63 ke) s a Salmon og Schemes Collection Figured Ma on Scheme and Museum or Environmen	392-6 102-5 436-8 235 184 49 458-63 125, 473, 38-41 sterial 592 305-20 38-41 ntal 493-503 n's 51-2	565-70 176-81
Merseyside County Museums, E Species Recording Meteorological Station (Shef Metropolitan Counties, aboli Ministry of Defence, Entomol Model Displays Monks Wood (Records Centre) Museum of the Year 1982 (Sto Mystery of the Trout that wa National Biological Recordir National Butterfly Museum National Museum of Ireland National Plan for Systematic National Register of Type of National Sound Archive Natural History Classificati (Stoke on Trent) Natural History in the Natio of Ireland, Part I Need of Local Authorities for Information New Natural History Section Museum & Art Gallery North East Environmental Rec	field) tion ogy 34 445-63 ke) s a Salmon og Schemes Collection Figured Ma on Scheme mal Museum or Environme at St. Hele	392-6 102-5 436-8 235 184 49 458-63 125, 473, 38-41 sterial 592 305-20 38-41 ntal 493-503 n's 51-2	565-70 176-81
Merseyside County Museums, E Species Recording Meteorological Station (Shef Metropolitan Counties, aboli Ministry of Defence, Entomol Model Displays Monks Wood (Records Centre) Museum of the Year 1982 (Sto Mystery of the Trout that wa National Biological Recordin National Butterfly Museum National Museum of Ireland National Plan for Systematic National Register of Type of National Sound Archive Natural History Classificati (Stoke on Trent) Natural History in the Natio of Ireland, Part I Need of Local Authorities for Information New Natural History Section Museum & Art Gallery North East Environmental Records Biological Species Record	field) tion ogy 34 445-63 ke) s a Salmon og Schemes Collection Figured Ma on Scheme anal Museum or Environme at St. Hele	392-6 102-5 436-8 235 184 49 458-63 125, 473, 38-41 sterial 592 305-20 38-41 ntal 493-503 n's 51-2	565-70 176-81
Merseyside County Museums, E Species Recording Meteorological Station (Shef Metropolitan Counties, aboli Ministry of Defence, Entomol Model Displays Monks Wood (Records Centre) Museum of the Year 1982 (Sto Mystery of the Trout that wa National Biological Recordin National Butterfly Museum National Museum of Ireland National Plan for Systematic National Register of Type of National Sound Archive Natural History Classificati (Stoke on Trent) Natural History in the Natio of Ireland, Part I Need of Local Authorities for Information New Natural History Section Museum & Art Gallery North East Environmental Record Biological Species Record North Hertfordshire Museums	field) tion ogy 34 445-63 ke) s a Salmon og Schemes Collection Figured Ma on Scheme and Museum or Environme at St. Hele ords Centre ing Service	392-6 102-5 436-8 235 184 49 458-63 125, 473, 38-41 sterial 592 305-20 38-41 ntal 493-503 n's 51-2	565-70 176-81
Merseyside County Museums, E Species Recording Meteorological Station (Shef Metropolitan Counties, aboli Ministry of Defence, Entomol Model Displays Monks Wood (Records Centre) Museum of the Year 1982 (Sto Mystery of the Trout that wa National Biological Recordin National Butterfly Museum National Museum of Ireland National Plan for Systematic National Register of Type of National Sound Archive Natural History Classificati (Stoke on Trent) Natural History in the Natio of Ireland, Part I Need of Local Authorities for Information New Natural History Section Museum & Art Gallery North East Environmental Rec Biological Species Record North Hertfordshire Museums Biological Species Record	field) tion ogy 34 445-63 ke) s a Salmon og Schemes Collection Figured Ma on Scheme anal Museum or Environme at St. Hele ords Centre ing Service ing	392-6 102-5 436-8 235 184 49 458-63 125, 473, 38-41 sterial 592 305-20 38-41 ntal 493-503 n's 51-2 , 405-7 379-80	565-70 176-81
Merseyside County Museums, Especies Recording Meteorological Station (Shef Metropolitan Counties, aboli Ministry of Defence, Entomol Model Displays Monks Wood (Records Centre) Museum of the Year 1982 (Stot Mystery of the Trout that was National Biological Recordin National Butterfly Museum National Museum of Ireland National Plan for Systematic National Register of Type of National Sound Archive Natural History Classificati (Stoke on Trent) Natural History in the National Find Part I Need of Local Authorities for Information New Natural History Section Museum & Art Gallery North East Environmental Record Section Section Section Section Museum Register Record North Hertfordshire Museums Biological Species Record North Wales, Univ. College of	field) tion ogy 34 445-63 ke) s a Salmon og Schemes Collection Figured Ma on Scheme anal Museum or Environme at St. Hele ords Centre ing Service ing	392-6 102-5 436-8 235 184 49 458-63 125, 473, 38-41 sterial 592 305-20 38-41 ntal 493-503 n's 51-2 , 405-7 379-80 al	565-70 176-81
Merseyside County Museums, E Species Recording Meteorological Station (Shef Metropolitan Counties, aboli Ministry of Defence, Entomol Model Displays Monks Wood (Records Centre) Museum of the Year 1982 (Sto Mystery of the Trout that wa National Biological Recordin National Butterfly Museum National Museum of Ireland National Plan for Systematic National Register of Type of National Sound Archive Natural History Classificati (Stoke on Trent) Natural History in the Natio of Ireland, Part I Need of Local Authorities for Information New Natural History Section Museum & Art Gallery North East Environmental Rec Biological Species Record North Hertfordshire Museums Biological Species Record	field) tion ogy 34 445-63 ke) s a Salmon og Schemes Collection Figured Ma on Scheme anal Museum or Environme at St. Hele ords Centre ing Service ing	392-6 102-5 436-8 235 184 49 458-63 125, 473, 38-41 sterial 592 305-20 38-41 ntal 493-503 n's 51-2 , 405-7 379-80	565-70 176-81

```
Oxfordshire County Museums, Biological
   Species Recording
                                               398-9
Paintings, Wildlife
Perth Museum, Herbarium
                                    55-7
                                   232-3
Pest Control
Pest Control Strategy for Insect Collections 339-42
Pesticides in Museums
                                   556-64
Pigments, Bird Feathers
                                   466--72
Planning, Environmental Information
                                               498-503
                                               158-63
Preservation Techniques, History of
Propylene Phenoxetol
                                               245 - 8
                                   232-3
Psocids
Queen's University, Belfast
                                    1-2, 12
Recording Schemes, National
                                   187-98, 458-63
Reminiscences of Queen's University, Belfast
Renovation of the Bird Gallery at Manchester
   Museum, Conservation Aspects
                                               331 - 7
Rotherham Museum, Biological Species
   Recording
                                               400
Royal Albert Memorial Museum, Exeter,
   Biological Species Recording
                                               376-9
St. Helens Museum & Art Gallery
                                                51-2
Sankey Valley Park
                                                51-2
Sevenoaks Experimental Wildfowl Reserve
                                               238-9
Sheffield City Museum, Natural Sciences
   Section
                                    71-105, 401-3, 504-16
Shugborough County Museum, ex-collections
Society for the History of Natural History
Some Notes on the Dispersal of the Collections
   of the Ordnance Survey of Ireland (1832-43) 42-9
Sound Recording, Wildlife
Sources of Biological Records "The Naturalist" 249-63, 409-18, 519-29
Stafford Museum, ex-collections
                                               290
Staffordshire Biological Records Centre,
   Species Recording
                                               403-4
Stoke-on-Trent City Museum, Natural History
   Section
                                               273-320, 403-4
Stoke-on-Trent Environmental Survey
                                               443 - 4
Sunderland Museum, Biological Species
   Recording
                                               405 - 7
Survey of Local & Regional Biological
   Records Centres, Analysis of Results
                                               108-14
Survey of Species Recording Schemes in
   Local Biological Records Centres
                                               370-408
Tax Relief on Subscriptions
                                               426
Thoughts on the Leicester Biological
   Recording Meeting
                                               541 - 7
Trinity College, Dublin
                                                36 - 7
Tyne & Wear Museums Biological Species
   Recording
                                               405-7
                                               107, 156
Type & Figured Specimen Register
Ulster Museum, Botany & Zoology Depts.
                                                3-34
Weybridge Museum
                                                49
What Journal?: Entomology
                                               422 - 3
                                               474-5
             : Botany
Why Collect Hoverflies?
                                               187-98
Wildlife & Countryside Act
                                               135-51, 199-203, 586-7
Wildlife Art Collection
                                               18
Wildlife Sound Recordings
                                               330
Zoo Licensing Act, 1981: Implications for
   Museums with Live Animal Displays
                                               576-85
Zoological Collections, Durdee
                                               360-2
```

Zoological Collections,	Sheffield	87-101
	Stoke	289-302
•	Ulster	16-34
Zoology Museum at Trini	ty College, Dublin	367

•

```
Aimer, J.
                363
Allen, P.H.
               285-8, 297
Antrobus, D.J. (Dr.) 285
Armstrong, A. Leslie 100
Arnold, G.A. 285-7, 297
Arnold, M.A. 285, 297
Ashurst, Susan 78
Austin, M.J. 285, 297
Balfour, Isaac Bailey 55
Balfour, John Hutton (Prof. )
                                  55-7
Barrett, Chas. G.
                       88
Beasley, F.J. 285
               594
Bedwell, E.C.
Belfast Natural History & Philosophical Society
                                                    10-11, 17
Belfast Natural History Society 10-11
Belfast Naturalists' Field Club
Bell, G.
               364
Bennett, Stephen Allen
                         11
Bird, Timothy
                         78
Blair (Dr.)
                        603
Boase, J.T.
                       361
Booker, A.L.
                        92
Bottomley, T.L.C.
                        83
Bowen, H.J.M.
                        115-7
Box, L.A. (Lieut.)
                      483
Boyd-Dawkins, W. (Prof.)
                             100
Brackenbury, Austin
                             88, 94
Bradshaw, David Bigham
                              11
Brady, W.E.
                             88
Bragge, (Alderman)
                             94,101
Braithwaite, T.K.
                             363
Braznor, A.F.
                             361
Brebner, James
Brenan, Samuel Arthur (Rev.)
                                10, 12
Brighton, G.D. 363
Brinklow, R.K.
                       361-3
Bristow, George
                       268
British Museum (Natural History) 91, 96
Brodie, W.R. (Jnr.)
                                115-7
Brock, J.P.
                                 27
Bryce, D.
                                 89
Buckley, William
                                 89
Bullivant, Graham
                                78
Burrows, E.M. (Dr.)
                               115-7
Campbell, J.K.
                                362
Carnelley, Thomas
                                84
Carr, Amos
                                 85
Carrothers, Edward Norman
                                11
Carrothers, Nathaniel
                                11
Cawthorne, Derek
                                 78.
Chase, Corrie Denew
                                 11
Clarke, C.
                                289, 297
Clarkson, Keith
                                 78
Clegg, T.M.
                                 99, 362
Cole, Galbraith Lowry (General Sir)
                                        91
Connell, Ernest (Capt.)
                                        89
Corry, Thomas Hughes
                                 10
                                 17
Cottney, John
Coulter
                                 36
Cox, M.D.
                                 289-90, 298
```

```
27
Crawford, W.M.
                       363-4
Croall, Alexander
Crozier, (Capt.)
                       7, 17
                       364
Davey, S.R.
                       363
David, F.
Davies, G.
                             29
Davison, Richard (M.P.)
Davison, William
                            78
                           115-7
Day, C.D.
                           10
Dickie, George (Prof.)
                            95
Dickinson, James A.
Dixon, Charles
                            96
                           362
Dodd, C.
                           25
Donovan, Edward
                           12
Drummond, James Lawson
                           363
Drummond, T.
Drummond, Thomas
                           10
                           363
Duncan, U.K.
                           115-7
Dunston,
                           363
Durando, G.L.
Earle, P.K. (Major)
                           29
                           287-8, 298
Edees, E.S.
                           83,93
Eden, Horatia, K.F.
                           601
Edwards, W.F.
Elliott, E.A. (Rev.)
                           298
                           289-90, 298
Emley, D.W.
                           363
Eulenstein, I
                           18
Fairley, James (Dr.)
                           603
Fearnehough, T.D.
                           363
Ferguson, J.
                           1-2, 17
Flynn, T.T.
                           363
Forbes, G.
Fox, Brian W. (Prof.)
                           601
                           289, 298
Freer, R. (Dr.)
Fulton, J.
                           363
                           27
Gainsford, A.P.
                           363
Gardiner, D.
Gardiner, W.
                           363 - 4
                           96
Gardner, Samuel
Garside, A.
                           361-2
Gatty, Margaret
                           83, 93
                           288, 299
Gee, D
Geological Survey of Ireland
Gerrard, E.
                           99
Good, R.
                           115 - 7
                           363
Gourlie, W.
                            29
Green, William A.
                            29
Grierson, Philip Henry
                            36
Haliday
Hall, Albert Ernest
                            89
                           588
Hall, Arthur
Harper, D.
                           362
Harris, J.
                            91
                           236-7
Harrison, James Maurice
Harrison, Jeffery Graham 236-7
Harvey, William Henry
                            12-13
Hill, J.
                           289, 299
Hill, W.
                           289, 291, 299
Holmes, E.M.
                            13, 115-7
Hope, John
                           55
                            12
 Hore, William Strong
 Howe, Charles
                           601
```

363

Hutton, A.

	10 06 4
Hyndman, George Crawford	12, 26 -9
Jack, B.	28 8 , 299
Jackson, W.	364
Jelly, E.C.	93
Johnson, W.F.	26
Johnston, Dr.	93
Jourdain, F.C. A. (Rev.)	98
Kennedy, Alex	361
- '	
Kerr, A.	364
Kerr, Francis Hugh Woodhams (Rev.)	11
Kerr, James (Dr.)	602
Kershaw, S.H. (Colonel	593
Kertland, Mary Patricia H.	11
-	
King, J.S. (Rev.)	101
Kingscote, R.A.J. (Colonel)	101
Klemperer, Carol	78
Lancaster, Roy	601
Layard, Edgar Leopold	25
Leeds, H.A.	566
Lett, Henry William (Rev.)	10
Lister	115-20
Louseley, J.E.	601
Low, J.P.	363
McCalla, William	12
McCann, Andrew	78
McLeod, C.R.	363
Malcomson	16
Mander P. Brian	95
Mansell-Pleydell	115
Masefield, J.R.B.	291, 299
Mason, P.B. (Dr.)	293, 299
Mawson, Rose H.	85
Megaw, William Rutledge (Rev.)	11
Meggison, D.	115-7
	
Meikle, R. Desmond	11
Mello, J.M.(Rev)	100
Miller, R.	363
Mitchell, Margarita Dawson	11
Moon, J. McK	11
Moore, C.B.	287-8, 300
Moore, David	44
Morfit, Beaumont	101
Mudd, W.	364
Nelson, George	101
Nelson, H.M.	1157
Nisbet, J.F.T.	361
Noltie, H.J.	363
Nowers, J.E.	286-8, 300
Ordnance Survey of Ireland	42-9
Pantling, M.	600
Parker, Richard Dunscombe	20-1
Parsons, Ernest, A.	94
Patten, C.J. (Prof.)	17, 97
Payne, (Miss)	115-9
Peacock, L.F.	96
Peebles, H.M.	27
Pennington, Rooke	101
Pill, A.L.	101
Portlock	4.5
Praeger, Robert Lloyd	43
rideger, Robert Broyd	43 10-11
Price, E.A.	
	10-11

```
Rea, Margaret Williamson
                                      11
Read, R.H. (Dr.)
                                      293, 300
                                      285-8, 300
Reader, H.P.
Reid, William
                                      98
Richardson, N.M.
                                     364
                                     101
Riley, T.H.
Ritchie, A.B.
                                     364
Roberts, D. (Dr.)
                                      29
                                      364
Robertson, D.R.
Robinson, Hugh
                                      10
Sage, J.
                                     361
                                      83-4, 485
Salt, Jonathan
                                      98
Sandford, Victor H.
Seebohm, Henry
                                      97~8
                                       361
Shackleton, Ernest (Sir)
Shaw, C.E. (Rev.)
                                       601
Shaw, E.
                                       289, 300
                                       16, 220, 476-7
Sheals, James
Sheffield Literary and Philosophical Society
Sheldon, William
                                        90
Shepley, G. (Lieut.)
                                        90
Shugborough County Museum (ex.)
                                       289
                                       566
Siviter-Smith, P.
                                       11
Small, James
Smart
                                      565-70
Smith, D.
                                      362
Smith, E. Ashford, (Rev.)
                                       90
Smith, Eluned
                                       78
                                      361-2
Smith, M.
Sorby, Henry Clifton
                                       91, 93, 96
Spalding, David A.E.
                                       84, 94
                                       78
Squire, Gillian M.
Stafford Museum (ex.)
                                      290
Stelfox, Arthur William
                                       11, 27
Stelfox, Margarita Dawson
                                       11
Stephenson, Johannes
                                       85
Stewart, Samuel Alexander
                                       9-10, 12
                                       361
Stonham, Charles
Stone, J. Benjamin (Sir)
                                       517 8
Stoffel
                                        27
Stott, C.E.
                                       290, 301
Tardy
                                         36
Tate, Ralph
                                         10
Taylor, John W.
                                        91
                                       101
Tebbs, J. Virtue
Templeton, John
                                         9, 12
                                         7, 22-5
Templeton, Robert
                                         7
Tennant
Thomson, Charles Wyville
                                         1
                                         16
Thompson
                                         7, 12, 26, 28-9
Thompson, William
Tomlinson, William James Coleman
                                        11
Topham, P.B.
                                        364
Trevor-Battye, A.
                                        481
                                       601
Tutt, James William
Vesian, D.E. de
                                        288, 301
Waddell, Coslett Herbert (Rev.)
                                        10
Waite, Charles B.
                                         85
                                        27
Walker, F.
Wardrope, J.
                                        361
Warren, R.G.
                                        290, 301
```

Waterhouse, M.	290,	301	
Watson, Susan	78		
Wear, Sylvanus	11		
Webster, Reuben	97		
Welch, Robert John	28		
Wheat, J.B.	98		
Whitaker	16		
Whitaker, Arthur	90,	97,	99
Whitby, E.V. (Colonel)	290,	302	
Whiteley, Derek	78		
Whitmore, G. (Sir)	264		
Wilcox, P.	27		
Winder, Thomas	94		
Woodward, B.H.	99		
Workman, W.H.	17		
Wright,	36		
Wright, J.	603		
Zasada, Krystyn	78		

BIOLOGY CURATORS' GROUP - OFFICERS AND COMMITTEE - 1984/5

Chairman

Eric Greenwood Merseyside County Museums William Brown Street Liverpool L3 8EN 051-207-0001

Secretary

Penny Wheatcroft Public Services Dept. Sheffield City B.M.(N.H.) Cromwell Road London SW7 5BD 01-589-6323-extn.706 0742-27226

Editor

Steve Garland Museum Weston Park Sheffield S10 2TP

Treasurer/ Membership Secretary

John Mathias Leicestershire Museums 96 New Walk Leicester LE1 6TD 0533-554100

Production Editor

Geoff Hancock Bolton Museum Le Mans Crescent Bolton BL1 1SA 0204-22311 extn.361

Committee Members - (year of first election in brackets)

Charles Copp (1983) City of Bristol Museum Queens Road Bristol BS8 1RL 0272-299771

Rosina Down (1983) Museum of Zoology & Hancock Museum Comparative Anatomy Barras Bridge Dept. of Zoology University College Gower Street

Peter Davis (1984) Newcastle-upom-Tyne NE2 4PT 0632-322359

Geoff Halfpenny (1983) City Museum Broad Street Hanley Stoke-on-Trent ST1 4HY 0782-29611

Peter Lambley (1982) Now moved to Papua New Guinea

Geoff Stansfield (1984) Dept. of Museum Studies Univ. of Leicester 105 Princess Road East Leicester LE1 7LG 0533-553560

Ian Wallace (1984) Merseyside County Museems William Brown Street Liverpool L3 8EN

Adam Wright (1984) Herbert Museum Jordan Well Coventry CV1 5QP 0203-25555

Co-opted Members - as decided by Committee

Martin Brendell B.M.(N.H.) Cromwell Road London SW7 5BD 01-589-6323 extn.332 (BM(NH) Liason Officer) 0272-299771

Lawrence Way c/o City of Bristol Museum Queens Road Bristol BS8 1RL

The aims of the Biology Curators' Group are:-

- i) to facilitate the exchange of information between individuals concerned with the management of biological collections and records, their research, conservation and interpretation.
- ii) to present the view of curators of biological collections.

Copy dates for future issues based on three copies per year:

- 31 August for October issue
- 31 December for February issue
- 30 April for June issue

Opinions expressed in this Newsletter are not necessarily those of the Committee of the Biology Curators' Group.

© Biology Curators' Group

Back Numbers: Contact the Editor for details of cost and

availability

Advertising Rates: Full Page £25.00

Half Page £14.00 Insert £15.00

Subscriptions for 1985 are £4.00 for individual membership and £7.00 for institutional and overseas members.

Cover design: